OPDV Process 2/20/2024



Online Property Data Verification

OPDV

Developed during Covid

Process for Property Owners to View/Verify Data

Continue Post Covid

Online Property Data Verification Process
OPDV

Process 1:

- 1) Parcels are Checked-Out to Tablet files using a filter.
- 2) Properties are inspected and data changes made on tablet.
- 3) Pictures and sketches are updated.
- 4) Property Inspection card left with OPDV access code.

Process 2:

1. Parcels are Checked-In to main file.


Process 3:


- 1) Parcels are then ready for upload to NEMRC site.
- 2) Using same filter run ONLINE PRC Review from Run Reports.
- 3) PRC's will be generated and loaded into NEMRC info site.

Process 4:

- 1) Property owners can access and review data.
- 2) Property Owners can submit corrections/questions.

OPDV Process 2/20/2024






OPDV Process 2/20/2024







2023 OPDV Submissions

Town	Year	Parcels	Views	Subm	Views%	Subm%
Charlotte	2023	1,778				
Danby	2023	799	331	36	0.41	0.11
Fairfield	2023	1,094	405	62	0.37	0.15
Morrisville	2023	2,575	650	66	0.25	0.10
Richford	2023	1,172	284	25	0.24	0.09
Richmond	2023	1,752	744	99	0.42	0.13
Guildhall	2023	267	133	16	0.50	0.12
UTG	2023	441	140	25	0.32	0.18
Baltimore	2023	115	46	8	0.40	0.17
Wells	2023	990	436	50	0.44	0.11
		10,983	3169	387	0.29	0.12

Submission Percent of Views